

## **Phonics**

Please click on the link and ensure your child knows the phase 2 and 3 sounds on the Little Wandle website:

https://www.littlewandlelettersandsounds.org.uk/resources/forparents/

This week we have been increasing our fluency with known phonemes:

/e/ ea /ur/ ir /ow/ ou /oi/ ay

Please scroll to look at this week's sheet. Practise reading the sounds and the words from this week.

<u>Challenge</u> Please write out the sentences using your neatest handwriting.

## <u>Reading</u>

Your child needs to log in to their on-line book bag here: <u>Collins Ebooks</u>

Please read with your child **at least** three times a week and add a comment in the reading record. Please bring back your child's reading record to school weekly so that it can be seen.

In addition your child will bring home a school library book.
This book is for sharing.Please enjoy the book together. **1PT library day** Friday. Please return the library book on Wednesday. **1RS library day** Tuesday. Please return the library book on

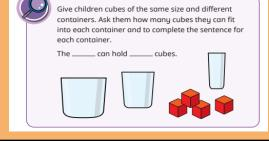
Monday. Your child will not be able to take another library book until it is returned.


Happy Reading!

## <u>Maths</u>

This week we have been learning to compare and measure volume and capacity, You can explore capacity at home by carrying out this

activity:







Revision	Recapping previously learned phonemes			
/e/ <b>ea</b> h <b>ea</b> d	оа	0	о-е	
/ur/ <b>ir</b> g <b>ir</b> l	ue	ew	u-e	
/ow/ ou cloud	ur	oi	ow	
/oi/ <b>oy</b> t <b>oy</b>	er	or		

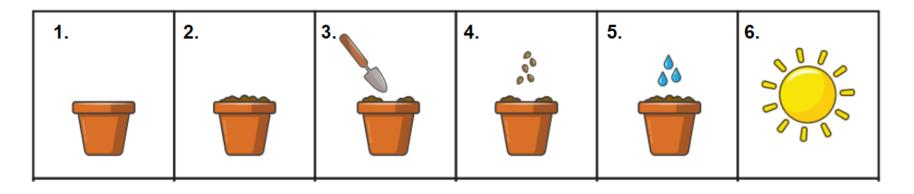
Words we have read:					
/e/ <b>ea</b>	/ur/ <b>ir</b>	/ow/ ou	/oi/ <b>oy</b>		
feather head bread spread breakfast thread	bird skirt girl first shirt third	cloud sound about out proud found	boy joy toy enjoy annoy destroy		

Sentences we have read:					
Can you spot any tricky words? Can you segment and blend the words and look out for this week's phonemes?					
l yawn all the way through breakfast.	l thought that girl had a bird on her cloak.	I am proud that I found that feather.	We enjoy mucking about in the water.	A feather fell from the bird.	

Tricky words
any
many
who
whole
two



## **Holiday Project**



Look after your sunflower plant that you have planted during our science lesson with parents. Observe how it grows and record any observations into your Diary of a sunflower plant.

You can draw and write what you have observed or take pictures of your plant.

**<u>Challenge</u>**: Take a measurement of vour plant using a ruler!



My Diary of a Sunflower Plant